Unanet – Expense Reimbursement

v9.5.25 Unanet — Dashboard - Window			
∋⊙▼ 🥖 http://mstest.whol.edu:8080	//unanet/action/home	P → → J- v9.5.25 Unanet ×	☆★
ie Edit View Favorites Iools Help			x 📆 Convert 🔻 👸
🗧 🥥 Free Hotmal 🏼 🍘 Suggested Stes 👻	AppleSyncInfo		🏠 🔹 🔂 👻 📑 👘 👻 Bage + Safety + Tools +
Unanet A. Home Project	Reople Forecast Time Expense Billing Add	nin Reports	Lag Dar Preference Helpy About
Unanet - Dashboard [co	nfig] Active Timesheets 🔶 Timesheet		How To
OOI hours rpt OOI hours rpt Person - Project Assignments Person - Trimectard Corrections Timesheet Status Timesheet Status	Time Period Hours Status Controller There are no active timesheets. Approvals Manager Approvals You have no pending approvals.		Customize the contents of the dashboard Create a timesheet Create an expense report Approve project time and expenses Approve project time and expenses Create a project
Quick Links • Completed Expenses • Completed Timesheets • Current Timesheet • Edit Last Person • Edit Last Person • Edit Last Project • Managed Projects	Active Expense Reports		Reset Your Password Tips News and Demonstrations from wow.unanet.com Back button usiger Refining Search Criteria

In order to enter an expense report, you simply click on the +Expense link. Prior to doing so, you will need an assignment to the project / cost center you plan on charging your reimbursement to – similar to charging time.

Once you click on the +Expense link an expense report will be created as follows:

Unanet Above	Log Out Preferences — Help About	^
Expense – Create Expense Report		
Management Information Systems (MIS)		
Purpose		
Location		
Project Task Allocation (%) 1. X & & for ADD ACCOUNT V 100 1 >= 100		
Save Details		~

Purpose (required):

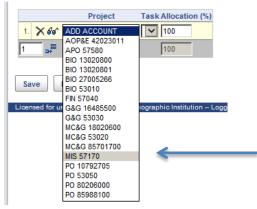
If you are filling out a request for payment (RFP), the purpose field would be a description of the items purchased. If this is a travel reimbursement (TEV), the purpose field would describe the purpose of your trip.

Location (required):

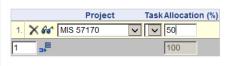
For a RFP – the location field should contain the vendor or store where you purchased the items. For a TEV – the location field should indicate the location and dates of travel. Location will be extracted as part of the description of the item and will appear in the FSRs.

		Project	Task Allocation	n (%)
1.	X 66°	MIS 57170 🗸	100	
1	,≡ ≯		100	1

The expense can be charged to multiple projects / cost centers as indicated in the project / allocation area. If you are charging your reimbursement to one cost center or project, you must find that account in the drop down list of accounts you have been assigned. To find the list of your assigned accounts, click on the drop down arrow as indicated. If you are unsure of the account to charge, choose "ADD ACCOUNT" - your department AP or other approver will have to choose an account to charge. Final processing CANNOT occur with 'ADD ACCOUNT' as a project.



Once you have found the correct account, highlight it and it will be brought back to the expense request. If you are charging multiple accounts, you must indicate the correct allocation as well.

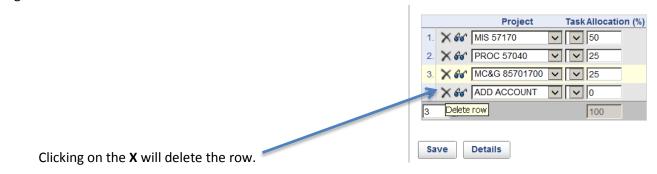


To add another line for additional accounts you may put the number of additional lines you need to add in the appropriate box, and click the arrow to add that number of rows to the expense request.



		Project	Task Allocation (%)
1.	X 66° 🛛	/IIS 57170	✓ ✓ 50
2.	× 66 🛛	ADD ACCOUNT	
3.	× 66° 🛛	ADD ACCOUNT	
4.	× 66° 🛛	ADD ACCOUNT	
3	_ ≡		50

As a result, 3 additional lines were added to allow you to designate how your request should be allocated. If you added too many lines, you can always delete a line after you are finished assigning which percentage should be charged to each account.



Once you have finished filling out the purpose, location and accounts, click the Save button. A voucher number is assigned once you save the request and a status of 'INUSE' is set.

9.5.25 Expense — Expense Report for FLAHERTY, KAREN E Windows Internet Explorer	
🕒 🗴 🖉 - http://miktest.8080/usanet/actor/expense/edit?erkey=4 🖉 🖌 🖓 - v9.5.25 Expense — x	
Edit View Favorites Tools Help	🕱 📆 Convert 👻
🤪 Free Hotmal 🔞 Suggestind Stats * 🐘 AppleSyncinfo	👌 🔹 🔜 👻 🐨 👼 💌 Bage - Safety - Tgols
handty Nome Project People Percent Time Expense Billing Admin Reports	Lag tan Protoco Holp
Expense - Expense Report for FLAHERTY, KAREN E	About
anagement Information Systems (MIS)	Expense Voucher: 4 Status: NUC Attachments are available for this your
Purpose	
Registration for AGU Conference	
Û	
ocation	
SFO	
Project Task Allocation (%)	
1 X dur Mis 57170 V V 50 2 X dur Fin 57040 V V 25	
X & MC8G 85701700 V 25	
100	
Save Details	

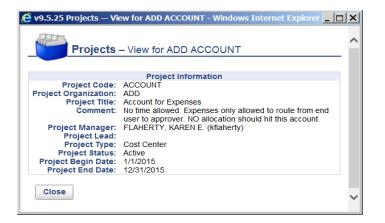
Once you have saved the request, you can enter additional information by clicking the Details button. The following page appears:

ể v9.5.25 Expense — Expense Report Details for FLAHERTY, KAREN E Windows Internet Explorer	_ = = ×
🚱 🕞 🔻 🖉 - http://militest.wholedu:8060/unanet/action/expense/details?erkey=4. 🖉 🐓 🦸 - v9.5.25 Expense	A 🛧 🔿
Be Edit View Figvorites Tools Help	🗴 📆 Convert 👻 🚮 Sele
🙀 😰 Free Hotmal 🏈 Supposited Stars 👻 📄 upplessyndinfo	🟠 🕶 🔂 🔹 🖃 👘 💌 Bage 🔹 Safety 🕶 Took 🕶 🤺
Unanct Project People Forecast Time Expense Billing Admin Reports List My Projects Imported	Sing Out Professionandia Helpout
Expense – Expense Report Details for FLAHERTY, KAREN E.	
Management Information Systems (MIS) Purpose: Registration for AGU Conference Location: SFO	Expense Voucher: 4 Status: INUSE
Project # Project Task Allocation Default Project Type	
Amount Payment Charge To Project Date Expense Type (USD) Method Project Type	
X 3 2 1 V Color V Alacation V Default	
Total Expenses: 0 00 (-) Company Paid: 0 00 (-) Advances: 0 00 Cash Returned: 0 00 Total Retinbursement: 0 00	/
Wizard Summary Comments	
Save Submit Preview Allocate Purpose Threshold Import Attach	
Licensed for use by Woods Hole Oceanographic Institution – Logged in as KAREN E. FLAHERTY (Maherty)	Capyright © 1997-2012 Unanet Technologies
	,
<	>
	* 125% *

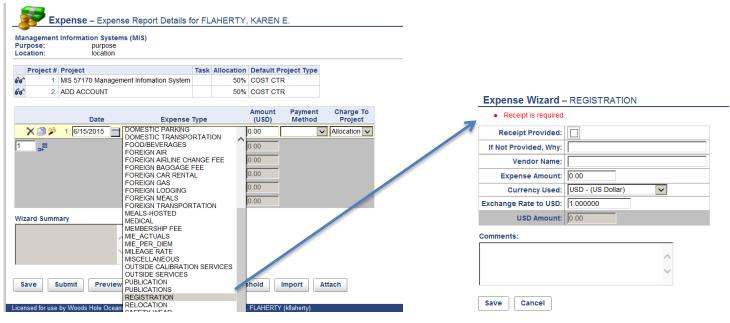
As you can see, Purpose, Location and Account allocation have all been brought forward to the details section of your report. You may also notice the expense voucher number (4) has also been assigned and is noted in the upper right hand corner of the screen.

Entering detail for your reimbursement is the next step in completing your request.

First field is self-explanatory: Date – should reflect **date of travel or date of purchase**. This date should be within the period of performance of your selected project. Otherwise, the system will give you an error when the request is saved. If you are unsure of the valid dates for the account, simply click on the eyeglasses next to the account in question and a quick view of the account will be presented.



Once you're done looking at the account synopsis, simply close the window by clicking the Close button. After the date has been entered, you must choose an **expense type**. There is a list of valid options to choose from:



Choose your expense type by highlighting the appropriate line. Once you click into the Amount field, a wizard will appear. The wizard will typically appear if a receipt is required; otherwise you can simply add the expense amount and continue along.

As indicated in red – **a receipt is required** for registration. You must attach a receipt for this expense (either scanning or uploading a picture, etc.). By checking the '**receipt provided**' box, you are indicating that you have the receipt and will attach it to the request. If you do not have a receipt, you must document why there is no receipt. This will then be approved by a manager as part of the approval process. Original receipts must be retained for 1 year for audit purposes. **Vendor Name**: can be filled out but is not required.

Expense Amount: is required and should be the amount you are requesting for reimbursement.

Currency Used: will default to USD. Not used at this time.

Exchange Rate to USD: not used at this time.

Comments: may be entered if you wish to provide additional information.

Click the Save button to save this line to your request.

🕞 🛛 🖉 - http://mistest.wholedu/9080/Linanet/action/expense/details?erkey=4 🛛 🖓 🐨 🥠 49.5.25 Expense — 🗙	ĥ 🖈
Edit Vew Favorites Tools telp	x Sconvert + 🛱
PreeHotmal @Supperted Serie AppleSyncinfo	🏠 🕶 🔂 🖛 🐨 🖓 age + Safety + Tgols +
nanct A Home Project People Forecast Time Expense Billing Admin Reports	i bog Usi Preference Help
List My Projects imported	About
Expense – Expense Report Details for FLAHERTY, KAREN E.	
anagement Information Systems (MIS) prose: Registration for AGU Conterence	Expense Voucher: 4 Status: INUSE
rpbse, registration to Acti Contenence action: SFO	Status. WOSE
Project # Project Task Allocation Default Project Type	
1 MIS 57170 50% COST CTR	
2 PROC 57040 25% COST CTR	
3 MC&G 85701700 25% PROJECT	
Amount Payment Charge To	
Date Expense Type (USD) Method Project	
Company Paid	
Total Expenses: [760.00] (-) Company Paid: 0 00 (-) Company Paid: 0 00	
(-) Advances: [0 00	
Cash Returned: [0:00	
Total Reimbursement: 750 00	
zard Summary Comments	
Indor American Geophysical Upcoming Conference in San	
eceipt Provided	
save Submit Preview Allocate Purpo. Threshold Import Attach	

Once you return to the request, you can see the Wizard Summary includes information regarding the data input into the wizard. Any comment you entered will be reflected on the request.

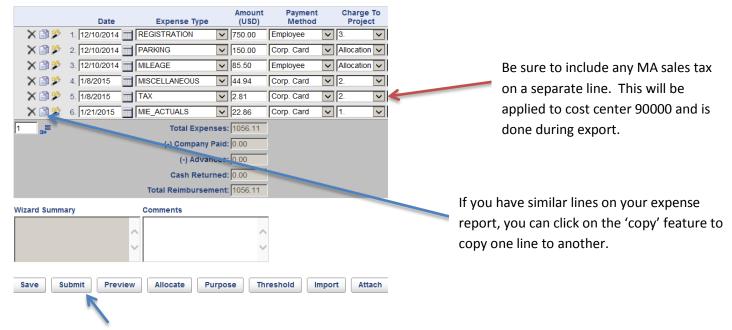
Payment Method: Two valid choices are Corp Card and Employee. If you charged this expense to your credit card (Visa) and you want reimbursement sent to JPMC then you would choose Corp Card. If the reimbursement should be paid directly to you, choose employee.

\$				eport Details for FLAH	ERT	(, KAREN	E.	
Managem Purpose: Location:	ent	Registration fo SFO 6/15/15 to	r AGU con					
Projec	:t #	Project			Task	Allocation	Default Projec	t Type
66	1.	MIS 57170 Mana	agement Ir	nfomation System		50%	COST CTR	
66	2.	FIN 57040 Procu	urement O	ffice		25%	COST CTR	
66	3.	PO 85988100 IN	IDIAN OCE	EAN TRACERS & CARBONO		25%	PROJECT	
		Date		Expense Type		Amount (USD)	Payment Method	Charge To
XB	22	1. 6/15/2015				750.00	Corp. Card	Project Allocation
	~	1. 6/15/2015			_	e)		Allocation
1 🚅				Total Exp	enses	750.00		2.
				(-) Compan	y Paid	: 0.00		3.
				(-) Adv	ances	: 0.00		
				Cash Ret				
				Total Reimburs	ement	: 750.00		
Wizard Su	mma	ary	Cor	mments				
Vendor: A	merio	can Geophysical						
Receipt P	ovid	ed	~		\sim			
			\sim		\sim			
Save	SL	ubmit Prev	/iew	Allocate Purpose	Thre	eshold	Import Att	ach

Charge to Project: Since this request has multiple accounts, you may allocate this charge according to the breakdown provided or to one account. If this expense is to be charged to 57040 (in this example) then you would choose number 2 since it is the second account in your list. If the registration fee is to be allocated to all three accounts, you would choose 'Allocation' and the expense will be allocated to all three accounts indicated (50% to 57170, 25% to 57040, 25% to 85988100).



To add another line onto your reimbursement request, you can enter the number of lines you'd like to add and click the 'add rows' button. As lines are added, the total reimbursement amount will calculate for you. Once saved, the report will be sorted by transaction date.



If you are paying your cash advance fees, the fee will automatically be charged to 57040 regardless of the project or cost center you've chosen on the purpose page. You simply choose the cash advance fee expense type as shown below:



Once your expense report is complete, you are ready to 'submit'. Clicking on the submit button will forward your request to the appropriate approver for review. Other options follow:

Save: Will save your expense request for editing/submission at a later date.

Submit: Completes your entry and routes expense request for approval.

Preview: Allows you to see the expense request in compact format.

Allocate: If there are multiple projects on your expense, this option will show you how much of each expense has been allocated to each project or cost center.

Purpose: Will bring you back to the 'purpose' page where you entered your purpose, location/dates, and project numbers. If you need to change the purpose, location/dates or accounting, you would need to edit those fields on the purpose page.

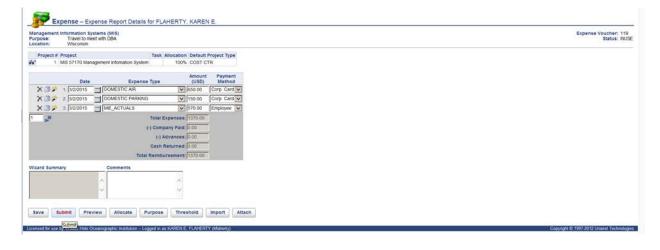
Threshold: We are not limiting expense types to a certain dollar amount. If we were using this option, you would see what the allowable amount was for each expense type.

Import: Will bring you to imported expenses from JPMC (covered in detail on pages 12 and 13).

Attach: Clicking this button walks you through attaching receipts (covered in detail on page 11).

SUBMITTING YOUR REQUEST

Once you click on the submit button the 'stored procedure' will check to make sure receipts (if required) are attached.



If you have forgotten to attach a receipt, you will be prompted to do so.



You can 'edit' the request and go back to attach your receipts.

Once you've successfully 'submitted' your request – a summary will appear as follows:



Status has changed from 'INUSE' to 'SUBMITTED'. The approval process has now been initiated. This does not mean that you cannot 'edit' your request. You can click on the 'edit' button should you need to change your request in any way. You can also edit the request from your dashboard.

EDITING YOUR REQUEST

You can save/edit the request as much as you'd like. The request will stay on your expense dashboard until you submit it. The status will indicate whether the request is still 'in use' or has been 'submitted'.

ly Reports	[config]	Active	e Expense Re	ports					🖶 Expense	Request
How to save reports	1			Voucher	Expense	Reimburse		Status	Purpose	- •
			66° 🥖	7	\$60.00	\$60.00	SUBMITTED	1/23/2015 12:51 PM	Book purchased for	VBScript
 uick Reports Assignments 		U	60 / X	4	\$1,056.11	\$1,056.11	INUSE	1/21/2015 9:00 AM	Registration for AGL	J Conference

To edit the request, simply click on the pencil. To view without editing, click on the eyeglasses.

Once the request has been approved, it will no longer appear on your active expense report list. It will move to the completed expense reports queue.



You may still look at it and edit it at this point because it has not been extracted for payment. If you choose to edit the request after it has been approved, it must go back through the approval process. Clicking on the pencil will give the following warning:



Clicking on OK – will allow you to begin your edits. Once you click OK even if you decide not to edit the request, it will still need to be reapproved.

After edits are made, remember to submit the request again.

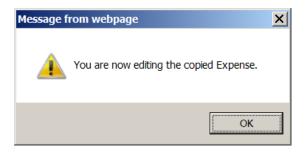
If you chose to view your expense report, and you have clicked on the eyeglasses, you will be brought into view the expense. Viewing does not require the expense be rerouted through the approval process.

🗧 v9.5.25 Expense — Expense Rej	port Details fo	FLAHERTY, KA	REN E. (kflaherty) - Windows Internet Explorer	
🔆 🔍 🖌 http://mistest:8080	/unanet/action/	expense/view?erke	zy=77.	P ▼ +
He Edit View Favorites Tools	Нер			x ⑦Convert
🙀 🍘 Free Hotmal 🍘 Suggested	Stes 🔹 📄 🗛	ppleSynctrifo		🏠 • 🔂 - 🖻 👘 • Bage • Safety • Tg
Langert & Home Income	STATUTE LA COLORA	ut Tenn Expense	Billing Admin Heports	arian and an and an and an
Unanet Human Projects			A Research Providence I have been been	Pr The Ma
Expense – Expense Rep	ort Details for P	LAHERTY KARE	N E (kBaherty)	्रि मान
Management Information Systems (MIS) Purpose: Travel to meet with DBA Location: Wisconsin				Expense Vouchet Satus Attachments are available for this
Project # Project Task Allocation 1. MS 57170 100%	Default Project T	уре		
	Payment Projec	al		
Date Expense Type (USD)	Method Type	6	Comments	
	Corp. Card Default		ot Provided Departure: BOS Arrival: WIS Departure Date: 2/23/2015 Ret.	sturn Date: 2/25/2015 Tistet Number: 654357654
	Corp Card Default			
3 3/2015 ME_ACTUALS \$225.00 F Total Expenses: \$1,025.00 F	Employee Defaut	Vendor: Multiple Rec	osipt Not Provided: Not exceeding allowable expense	
(-) Company Paid: \$0.00 (
(-) Advances: \$0.00				
Cash Returned: 50.00				
Total Reimbursement: \$1,025.00				
Second and the second				
 Approval History 				
By (For)	Role F	Project	Status Comments	
KAREN E. FLAHERTY	Expense User	NUSE	3/25/2015 12:01 PM	
	Expense User		3/25/2015 12:04 PM	
	Expense User		3/25/2015 12:05 PM	
	Expense User		3/25/2015 12:05 PM	
NANCY PACHECO NANCY PACHECO (KAREN E. FLAHERTY)	Administrator	NUSE	3/26/2015 1:52 PM 3/26/2015 1:52 PM	
NANCY PACHECO (KAREN E. FLAHERTY)		NUSE	3/26/2015 1:52 PM	
NANCY PACHECO (KAREN E. FLAHERTY)		NUSE	3/26/2015 1 54 PM	
NANCY PACHECO (KAREN E. FLAHERTY)			3/26/2015 1:54 PM	
NANCY PACHECO	Project Approver M	US 57170 APPROVING	3/26/2015 1:54 PM Submitter is Approver automatically approved.	đ
NANCY PACHECO	Manager	APPROVING	3/26/2015 1:54 PM Submitter is Approver - automatically approved.	4
NANCY PACHECO	Manager	COMPLETED	3/26/2015 1:54 PM	
KAREN E. FLAHERTY	Expense User	INUSE	3/31/2015 2:52 PM	
Attachments File Name Created AUQ_1515_JPQ 4672015.9.14 AM Edit Allocate Copy To Report	Copy To Requ	est		
Licensed for use by Woods Hole Oceanographic is	nititution - Logged i	IN AS KAREN E. FLAHER	TY φfisherty)	Copyright # 1007-3012 Unione Tech

From here, you are able to see the entire report including approval history and attachments. You can see when the expense report was submitted, approved, completed, etc. You can also view attachments by clicking on the paperclip next to the attachments you wish to view.

You can still edit the voucher from here by clicking the 'edit' button on the bottom of the screen. If the expense had already been extracted, the edit button would not be present. Again, clicking on the edit button at this point will require the expense report to be routed through the approval process.

Other actions you can perform are – creating another report from a copy of this one. This can be helpful if you submit the same expense report over and over again. This feature will not copy 'imported' expenses. Once you click on 'copy to report' a notification that you are editing the 'copied' report will appear:



Clicking OK will allow you to begin editing your copied expense report.

EXPENSE DASHBOARD

When you click on the Expense tab at the top of your browser window, the following 'dashboard' appears:

List My I	Projects Imported								
	and a second								
Expense – Dasht	DOAIC [config]								
		Activo	Expense Rep	orta					💠 Expense 🛛 💠 Request
ly Reports	[config]	Active	Lypense kep	ons					💠 Expense 🛛 💠 Request
 How to save reports 				Voucher	Expense	Reimburse	5	Status	Purpose
			66° 🥖 🗙	101	\$809.86	\$809.86	INUSE	4/1/2015 1:28 PM	test
uick Reports			66 🥖	96	\$156.75	\$156.75	SUBMITTED	4/6/2015 9:11 AM	miles
Assignments			66 🖊 🗙	93	\$57.00	\$57.00	INUSE	3/30/2015 5:51 PM	meals
Detail Report			66 🥖	92	\$970.61	\$970.61	APPROVING	4/6/2015 9:16 AM	Registration for AGU Conference
			66 / X	90	\$690.00	\$690.00	INUSE	3/30/2015 4:52 PM	Travel to San Francisco
		U	60 / X	77	\$1,025.00	\$1,025.00	INUSE	3/31/2015 2:52 PM	Travel to meet with DBA
			66 / X	12	\$150.00	\$150.00	DISAPPROVED	4/6/2015 9:15 AM	Conference
			60 / X	4	\$1,245.61	\$1,245.61	INUSE	3/30/2015 5:20 PM	Registration for AGU Conference

By default, you only see the 'active' expense reports. To see completed expenses, click on the word 'List'. Your dashboard will then show both active and completed expense reports.

۱ct														
	ive E	xpe	ense F	Reports									🛉 Expense	🛉 Request
				Vouche	r E	xpense	Reim	burse			Status		Purpose	
	66	I	\times	101	1 3	\$809.86	86 \$809.86		INUSE		4/1/2015	1:28 PM	test	
	66	1		96	5 5	\$156.75	S	156.75	SUBN	IITTED	4/6/2015	9:11 AM	miles	
	66	1	\times	93	3	\$57.00	:	\$57.00	INUSE		3/30/2015	5:51 PM	meals	
	60	1		92	2 9	970.61	\$	970.61	APPR	OVING	4/6/2015	9:16 AM	Registration for AGL	J Conference
	60	1	×	90) (690.00	S	690.00	INUSE		3/30/2015	4:52 PM	Travel to San Franci	isco
U	66	1	\times	77	7 \$1	,025.00	\$1,	025.00	INUSE		3/31/2015	2:52 PM	Travel to meet with I	DBA
	66	1	×	12	2 9	\$150.00	S	150.00	DISA	PPROVED	4/6/2015	9:15 AM	Conference	
U	66	1	×	4	4 S1	,245.61	\$1,	245.61	INUSE		3/30/2015	5:20 PM	Registration for AGL	J Conference
or	nple		l Expe Vouct	nse Repo		Reimb	urse			Status		Purpos	-	1
+	66° 🖌	_			36.75		6.75	COMPL	ETED		5 10:47 AM	test	5	
	50° /	1			SO.00		0.00	COMPL			5 10:47 AM		ng Entry	
- I	50 / 50				00.00	I .	0.00	EXTRA			5 9:23 AM	test	ing chu y	
- E	56^ 56^				00.00	\$2.00	I	EXTRA			5 9:23 AM	trip		
- E						1	I				5 9:23 AM			
	66^			14 \$24	45.00	\$24	5.00	EXTRA	CIED	3/25/201	5 9:23 AM	lesting r	nulti project expense	

Eyeglasses – allow viewing of expense report. Pencil – allows editing of completed or in use reports. X – delete Paperclip - attachment

Status:

INUSE – Has not been submitted for approval - still in 'entry' mode.

SUBMITTED – Report has been submitted for approval.

APPROVING – In the process of being approved. May have been approved by manager and waiting approval for project use outside of your department. Once approved, you will receive an email notification. Notifications are controlled in user preferences in your profile.

DISAPPROVED – Rejected by someone in the approval process. Should contain comments indicating reason. You will receive an email notification that status is disapproved.

COMPLETED - All approval routing is complete and expense report is waiting to be 'extracted'.

EXTRACTED – Expense has been exported from Unanet into OneSolution and will be paid. Any expense that has been extracted is no longer editable.

ATTACHMENTS – ADDING RECEIPTS

Receipts must be scanned for all reimbursements. Original receipts will be kept in the department for 1 year after image to permit periodic validation by auditors. For this request, there are receipts that need to be attached. Prior to attaching any receipts, you can take a picture, scan, or photocopy receipts and download them to your local drive. You can combine receipts to attach a single document or attach multiple files. If you do not have a receipt, a reason **MUST** be provided. You do not have to fill out a missing receipt affidavit. To attach receipts to your request, simply click the 'attach' button on the bottom of the screen:

Management Information Systems (MIS) Purpose: Registration for AGU Conference Location: SFO Project # Project Task Allocation Default Project Type	
Project # Project Task Allocation Default Project Type	
for 1. MIS 57170 50% COST CTR	
2. PROC 57040 25% COST CTR	
3. MC&G 85701700 25% PROJECT	
Amount Payment Charge To Project Date Expense Type (USD) Method Project Type	
X 3 2 1. 12/10/2014	
X 2 12/10/2014 PARKING V 150.00 Corp. Card V Allocation V Default V	
X Image: Solution of the solution of	
X Image: Second Control (Control (Contro) (Control (Control (Control (
X 3 2 5. [18/2015 TAX V 2.81 Corp. Card V 2. V COST CTR V	
X 3 2.86 Corp. Card V 1. V COST CTR V	
1 Total Expenses: 1056.11	
(-) Company Paid: 0.00	
(-) Advances: 0.00	
Cash Returned: 0.00	
Total Reimbursement: 1056.11	
Wizard Summary Comments	
✓ ✓ ✓	
Save Submit Preview Allocate Purpose Threshold Import Attach	
save submit review Anotate Purpose Infestion Import Attach	
The following screen will appear:	
Expense - Manage Expense Report Attachments for FLAHERTY, KAREN E. (kflaherty)	
Laperise - maining cuperise report aductments for report aductments for report aductment (report aductment) Auragement Information Systems (MIS) Purpose: Registration for AQU Conference Location: SFO	Expense Voucher: 4 Status: RUSE
Attachments:	
File Name	
X Ø Wamart.PG Browse	
1	

Save Cancel

To find the receipt on your local drive you click the browse button, find the receipt, click open to return to the Unanet screen and click save.



Clicking the save button will add the receipt to your request. You can repeat this process for all receipts.

IMPORTING CREDIT CARD EXPENSES TO YOUR REIMBURSEMENT REQUEST

If your expenses have been imported, you should be able to bring them onto your reimbursement request easily. Once you have created the report and you are in the details section, simply click on the Import button on the bottom of the screen as follows:

Management Inform Purpose: Location:		e Report Details fo s (MIS)	r FLAHERTY	, KAREN E.	
	•				
Project # Proje		ocation Default Proje 100% COST CTR	ct Type		
	Date	Expense Type	Amount (USD)	Payment Method	
🔰 🗙 📑 🎾 🛛 1. 🗌		[✔ 0.00		
1 _=		Total Expens	es: 0.00		
		(-) Company Pa	i d: 0.00		
		(-) Advanc	es: 0.00		
		Cash Return	ed: 0.00		
		Total Reimburseme	nt: 0.00		
Wizard Summary		Comments			
	0		<		
Save Submit		Allocate Pur graphic Institution Logge		shold Import	

Any expenses that have been imported from JPMC should appear, and you simply click the expense you'd like to import to your request and assign the expense type. All other information has been imported from JPMC.

	:	Import					
mport	Delete	Imported Expense Date	Imported Expense Type	Source	Imported Vendor	Imported Amount	
		1/5/2015	✓	Visa(6789)	Northwest Airlines	\$35.00	
		1/5/2015	~	Visa(6789)	Northwest Airlines	\$690.00	
		1/6/2015	~	Visa(6789)	Park and Fly	\$150.00	
✓		1/8/2015		Visa(6789)	Wal Mart	\$47.75	
		1/9/2015	✓	Visa(6789)	Avia Car Rental	\$125.00	
		1/10/2015	×	Visa(6789)	Marriott	\$150.00	
		1/11/2015	✓	Visa(6789)	Marriott	\$150.00	
		1/12/2015	✓	Visa(6789)	Tips and Tolls	\$17.00	
		1/14/2015	·	Visa(6789)	Dunkin Donuts	\$13.00	
		1/15/2015	✓	Visa(6789)	Sunoco	\$34.50	
		1/17/2015	✓	Visa(6789)	Dell	\$1,500.00	
		1/18/2015	✓	Visa(6789)	Laundry	\$32.30	
		1/21/2015	·	Visa(6789)	Cape Cod Bagel	\$22.86	
		1/21/2015	×	Visa(6789)	Meals and More	\$35.60	
		1/22/2015	·	Visa(6789)	Exxon Mobile	\$30.00	
		1/22/2015	✓	Visa(6789)	JP Morgan Late Fee	\$36.75	
		1/21/2015 1/21/2015 1/22/2015		Visa(6789) Visa(6789) Visa(6789)	Cape Cod Bagel Meals and More Exxon Mobile	\$22.8 \$35.6 \$30.0	6 0 0

Make sure the import box is checked, and that the expense type is assigned. You must select an expense type for any expense you wish to import. Click on the arrow to see valid expense types. Multiple expenses can be imported simultaneously.

Once you have chosen the correct expense type click the save button.

Once you hit the save button, your expense will be imported to your request:

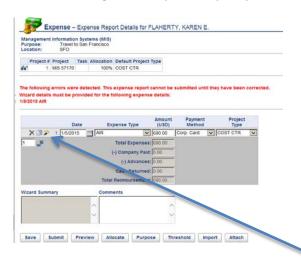
		t Informatio		ems (MIS)	ort Details f	or FLAF	IERT	Y, KARE	NE.	
	ation:		Impo							
	Proiect #	Project	Task	Allocation	Default Proj	ect Type				
66^	1.				COST CTR	,,,,,,,,,,,,,,,,,,,,,,,,,,,,,,,,,,,,,,,				
		D	ate	Ex	oense Type		iount JSD)	Paym Meth		
1	X 🗈 🎾	1. 1/8/201	15	SUPPLIE	S	✓ 47.7	75	Corp. Car	d 🗸	
1					Total Expen	ses: 47.7	75			
				(-) Company F	Paid: 0.00)			
					(-) Advan	ces: 0.00)			
					Cash Return	ned: 0.00)			
				Total	Reimbursem	ent: 47.7	75			
Wiza	ard Sumn	nary		Comm	ents					
				\sim			^			
				\sim			\sim			
Sa	ve	Submit	Previe	ew Allo	cate Pu	rpose	Thr	eshold	Impo	rt Attach

Once you have imported the expense, it will be removed from your list of available imports. If, for some reason you have imported an expense to a request, and that request is subsequently deleted, that expense will be available for import to another request.

If you have used the import utility and additional information is required on that imported expense, an error will appear requesting additional details are input prior to submission. For example, if you are importing an 'AIR' expense and you have highlighted the expense and identified the expense type, once you hit the save button and bring that expense over to your request, the system will require additional information (departure location, arrival location, departure date, etc.) and will require you to input those details.

	Expe	nse – Import	Expenses for FLAHER	RTY, KAREN	E. (kflaherty)	
Management Information Systems (MIS) Purpose: Travel to San Francisco Location: SFO						
Import	Delete	Imported Expense Date	Imported Expense Type	Source	Imported Vendor	Imported Amount
		1/5/2015	AIR	Visa(6789)	Northwest Airlines	\$690.00

When returning to the expense report you will receive the following error (wizard details must be provided):



To correct these errors, you can click on the wizard icon and fill in the required information. Once you click on the 'wand', the wizard screen will appear as follows:

🙋 v9.5.25 Expense Wizard —	AIR - Windows Internet Explorer					
Expense Wizard – Al	R					
Receipt is required.		_				
Receipt Provided:		-	Please make sure receipts are attached.			
If Not Provided, Why:						
Vendor Name:	Northwest Airlines					
Departed From:	BOS	1	Departed From: Required			
Arrived At:	SFO		Arrived At: Required			
Departure Date:	1/5/2015		Departure Date: Required			
Return Date (if round trip):			Departare Date: nequirea			
Ticket Number:						
Expense Amount:	690.00					
Currency Used:	USD - (US Dollar)					
Exchange Rate to USD:	1.000000					
USD Amount:	690.00					
Comments:						
Imported Expense Date: 2015- Imported Amount: 690.000 Imported Vendor: Northwest Ai	~		Vendor Name and Expense Amount have been imported from JPMC.			
Save Cancel						

Once you have filled in the required information you can hit the save button and move on to your next line item on the expense report. You may also notice that on imported expenses, if there is a receipt required, that box is already checked. It is your responsibility to attach any receipts that are required. Original receipts must be kept for 1 year for audit purposes.

If you have sent payment to JPMC directly, you can delete the imported expense from your list of expenses. Identify the expense by checking the delete box, and hit the save button.

Expense – Import Expenses for FLAHERTY, KAREN E. (kflaherty)

Management Information	Systems (MIS)	
Purpose:	test	
Location:	test	

mport	Delete	Imported Expense Date	Imported Expense Type	Source	Imported Vendor	Imported Amount
		1/5/2015	×	Visa(6789)	Northwest Airlines	\$35.00
		1/5/2015	×	Visa(6789)	Northwest Airlines	\$690.00
		1/6/2015	×	Visa(6789)	Park and Fly	\$150.00
		1/8/2015	×	Visa(6789)	Wal Mart	\$47.75
		1/9/2015	×	Visa(6789)	Avis Car Rental	\$125.00
		1/10/2015	×	Visa(6789)	Marriott	\$150.00
		1/11/2015	×	Visa(6789)	Marriott	\$150.00
		1/12/2015	×	Visa(6789)	Tips and Tolls	\$17.00
	✓	1/14/2015	×	Visa(6789)	Dunkin Donuts	\$13.00
		1/15/2015	×	Visa(6789)	Sunoco	\$34.50
		1/17/2015	×	Visa(6789)	Dell	\$1,500.00
		1/18/2015	×	Visa(6789)	Laundry	\$32.30
		1/21/2015	×	Visa(6789)	Cape Cod Bagel	\$22.86
		1/21/2015	✓	Visa(6789)	Meals and More	\$35.60
		1/22/2015	×	Visa(6789)	Exxon Mobile	\$30.00
		1/22/2015	✓	Visa(6789)	JP Morgan Late Fee	\$36.75

You will be returned to your expense report upon hitting the save button.

APPROVALS

Save

Cancel

If you have any expenses to approve, you should receive an email indicating that you have approvals waiting. Email notification are controlled in your profile, and as long as these are checked, emails will be sent letting you know to take action. When using expenses, approvals have been set up at the person level (similar to timecards) and the project level. When approving an expense reimbursement, you should review/approve manager approvals first which will remove any duplicate project approvals. If project approvals exist after all manager approvals are complete, then the expense has been submitted by another department or area. If you have been set up as a primary approver, your dashboard will indicate that you have both manager approvals and project approvals:



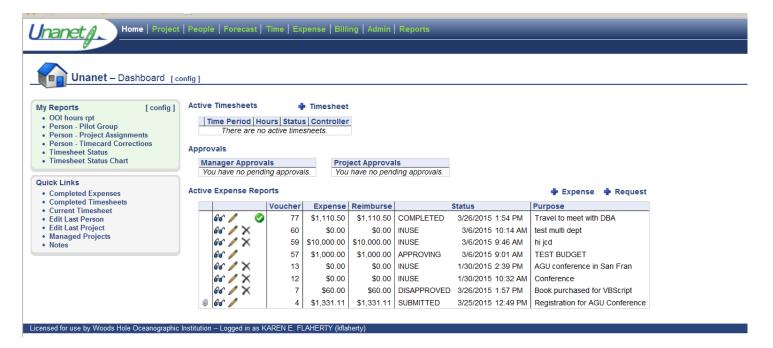
To review the expense, simply click on the 'primary approvals' under manager approvals. This will bring you into the following area:

9.5.25 People –	- Approvals - Windows Internet	Explorer			
}⊙ ▼ / ~ htt	p:// mistest :8080/unanet/action/peo	ple/approvals/p	rimary		
ile <u>E</u> dit <u>V</u> iew F <u>a</u> v	vorites <u>T</u> ools <u>H</u> elp				
🖕 🥭 Free Hotmai	🕖 Suggested Sites 🔻 📄 .Apple	SyncInfo			
Unanet A	Home Project People	Forecast	Time Expense	Billing Admin Reports	
0	List Approvals My People				
 Manager App Primary App Expense 	provals	Voucher Ty	pe Expense	Purpose	
0 66			pense \$1,331.11		-
60	FLAHERTY, KAREN E. (kflaherty)	77 Ex	pense \$1,110.50	Travel to meet with DBA	
h Manager Alfra	mete Ammerica				
Manager Alter	rnate Approvals				
Lice used for use by W	Voods Hole Oceanographic Institution -	- Logged in as N	ANCY PACHECO (nacheco)	

If there are multiple vouchers waiting your approval, they will all be listed here. To view the voucher, click on the 'glasses'. You can also see that for voucher 4 listed above, that there is an attachment – these should be the receipts that were attached to the request. As part of the approval, you should be verifying that receipts are attached and that the receipts are for the correct expense.

rpose: cation:	Registration for AGU SFO	s (MIS) J Conference					Expense Youcher: 4 Status: SUBMTTEI Attachments are available for this vouche
roject# Pr		k Allocatio					
	NS 57170		6 COST CT				
	IN 57040		6 COST CT				
3, M	IC&G 85701700	255	6 PROJECT				
Date	Expense Type	Amount (USD)	Payment Method	Charge To Project	Project Type	Comments	
12/10/201		\$750.00	Employee	Project #3	PROJECT	Vendor. AGU Receipt Provided	
12/10/2014		\$150.00	Corp. Card		Default	Vendor: Park-N-Fly Receipt Provided	
12/10/2014				Allocation	Default		
	5 REGISTRATION		Corp Card			Vendor: Registration Imported Expense Date: 2015-01-02 Imported Amount: 275 000 Imported Vendor: Registration	
	5 MISCELLANEOUS		Corp. Card			Vendor: Walmart Receipt Provided Misc Supplies	
1/8/201			Corp. Card			Tax on misc supplies purchase @ Walmart	
1/21/201	5 MIE_ACTUALS		Corp. Card	Project #1	COST CTR	Vendor. CC Bagel Receipt Provided Lunch with potential employee	
	Total Expenses:						
	(-) Company Paid:	\$0.00					
	(-) Advances:	\$0.00					
	Cash Returned:	\$0.00					
Tot	tal Reimbursement:	\$1,331.11	USD				
Approval Hi	istory						
By (For)	Role	Project		Status	Com	ments	
	FLAHERTY Expense		INUSE	1/21/2015	MA 00.9		
KAREN E. F	FLAHERTY Expense	User	SUBMITTED	3/25/2015 1	2:49 PM		
Attachments	3						

From here, you can see the whole voucher including allocations, approval history, and attachments. After review, you can approve, disapprove, go back to the queue, skip, edit, etc. Should edits be required, the manager has that capability. If the manager disapproves the expense, the end user will see the status on their dashboard. Disapproval comments are required and should reflect the reason for rejecting the expense. If the manager has edited the voucher instead of disapproving it, that status would also be reflected on the end user's dashboard as follows:



The green checkmark next to voucher 77 indicated that the manager has edited the voucher and is available for review by the end user. This step is not required in order for the voucher to be extracted and paid, it is for review only. This voucher will remain on the dashboard until it has been reviewed. Once it has been reviewed, it will move the 'completed' voucher section. You can also see that voucher number 7 has been disapproved and upon opening that voucher, the end user can see the reason why it was rejected as comments are required when disapproving an expense. Comments can be viewed under 'approval history'.

EXPENSE TYPE DEFINITION

expens type name	Description	Object Code	nce ipt required
AD VERTI SIN G5 44D	Advertising	5440	Y
FG NALR CHANGE FEE 5180 D OM AIR CH AN GEF EE5 170	At ine Change Fee for Fore in Travel At ine Change Fee	5180 5170	N Y
D OM ARS170	After	5170	Ý
FG NAI R.5180	Af an For signT nvel	51.80	Y
FG NBAGFEE 5180 D OM BAGF EE5 120	Bezeare Foe for Foeien Travel Bezeare Foe	5180 5170	¥
BO AT FUEL 5450	Sm al Boat Fuel	5450	Ý
BO OKS 5220	Books Publications	5220	Y
O UTSID E CAUBRATION SVCS 5319	Outside Calibration Services	519	Y
CELL- PHONE 5360 CD MMUNI CATI ON 5360	Gell ular Tolighone Gen munication - Phone, C diPhone, Internet Fees, Sat Phone	5360 5360	¥
CO MPUTERSOFTWARE 521	Com puter Software	\$11	Ŷ
CO MPUTERSUPPLI ES 5212	Com puter Supplies	\$212	Y
CRU ISE SUPPLI ES 5213 D'OM ATM/TEM IN AL FEE 5170	Quile Suzziles DOM ATMFEE	5213 5170	Ň
D OM M LEAGE 5170	Domestic Millage	5170	N
D OM REGISTRATIO NEE E5170	Dorrestic Registration Fee Tolls	5170 5170	ž
D OM TOLLS 5170 D OM TRAVEL AG IN CY FEE 5170	Tra vel Ag ercy Fee	5170	N
D UPLICATI NG5430	Dupka ting	5430	Y
EQ UI PMENT RENTAL 5480	Equipm ent Rental	5480	Y
EQ.UI PMENT 5190 EXH IBI T CTR MERCHAND IS E 5417	Equipment Echibit Conter Mer chandise	5190 5417	¥
Fab Equip Under \$5k - 5192	Fabrica ted Equipm ent U ider \$5K	51.92	Ý
CASH ADVF EE(53040)	Gas hAd vance fee (Charged to 57040-5410)	5410	N
FG NAT MYTERM NALFE E518.0 FG NMILEAGE 5180	For eignATM Fee For eignMilea ge	5180 5180	N
FG NRE GISTRATI ON FEE 5180	For eight eight ation Fee	51.80	Ŷ
FG NTOLLS 5180	Tolls	5180	N
FG NTRAVEL AGENCYFE E5180	Travel Agency Fee	51.80	N
FO OD/BEVERAGES 5280 FO OD/BEV UNALLOWABLE 5281	Food/Beverages Food and Beverages Unallowable	5280 5281	¥
FU RNITURE /FI XTURES 5240	Fur nture / Fixtures	5240	Ŷ
D OM GA55 170	Vehicle G appline	5170	N
FG NGAS 5180 Lega IExpenses- General 5327	Vehicle Gapline Foreign Travel General Legal Expenses	51.80 5827	Ŷ
MEALS-HOSTED 5290	Merail- Hosted	5290	Ŷ
Intl Tens action Fee 5180	International Transa citon Fee	5180	N
EXH BY CIR INVENTORY 1405 Lega lExpen se- HR 5325	Bohibit Center Inventory Lega Servic es Human Resources	3405 5325	Ŷ
Lega Service - Science 5323	Leva Bervit &-Science	5923	Ŷ
Lega Expenses - Licensing 5842	Licensing Leg alExpernes	5342	¥
D OM LODGI NG 5170 FG NLODG ING 5180	Lodging For eignL odging	5170 5180	ž
D OM NEAL S(Number Days* \$57.00)	Number Days* \$57.00	5170	Ň
FG NMEAS 5180	For eignMeak	51.80	N
ME DI CAL 5350 ME MBERS HI PF EE5 200	Mindika Minmbership	5350 5200	ž
	Actual Meals/Incidenta LRequire a Receipt. If using for Per Diem please		
10 C 1070101 C 1070	indicate num ber of days and total amount. No rece pt required if claiming	F1 70	
MIE_ACTUALS 5170	per diem. Me alta ndindam tal Expense (MIE) Per Diem	5170 5170	Y
MI E_PER_ DI EM5170 MI LEAG E RATE 5170	Me as a noi no dental Expense (MEE) Per Diem Menze	5170	ñ
MI SŒLLANEOU S 5410	Ms of imeas	5410	Y
D OM M SCTRAVEL 5170 FG NM ISCTRAVEL5 180	Ms of innexistravel expense For eight myel Misce laneou s	5170 5180	N
O UTSID E SEM CES 5310	Outside Services	5810	Ŷ
O uside Svc Foo dVe ndos- 53 09	Outside Services - FoodVenders	5309	Y
D OM PARCING 5170 FG NPARKIN G5180	Par king Par king	5170 5180	Ň
Participant support - other 5765	Participant upp of - other	5765	N
Participant support - subsidence alowance 5746	Per ticb ant soo of - sublitioncie alowance	5746	N
Participant support - tra vel 5766	Participant support - tra vel	5766	N
Lega Expenses- Patents 5341 PO RT SERM CES 5420	Patent Legal Expenses Port Services / Avent Fees	5341 5420	ž
Equipm ert (post appr oved 5191)	Post approved equipment	5191	Ŷ
SHIPPING/POSTAGE5370 PRINTING/BINDING5390	Shipping Postage	5870	Y
PU BUCATIO N5 550	Rinting and Eh dhg - Outside Service Rublication Costs	590 550	¥
RECRUITMENT 5360	Recruite et	5160	Y
REG IST RATION 5170 RELOCATI ON5161	Rejs Tation Relocation	5170 5161	¥
D OM CARRENTAL 5170	Gar Ren tal	5170	Ŷ
FG NCARRE NTAL 51 80	Or Rental Foreign Trave	5180	¥
REAL ESTAT ERE NTA L58 40	Rental	9840	Y
REPAI R PARTS 5270 REPAI RS M AINTENANCE 5380	Repair Parts Repairs and Mainteinance	5270 5330	ž
SAFETY WEAR5230	SafetyWear	\$230	Ŷ
SO FW ARE LIKENSE 5214	Software Licence	5214	ž
STEEL BOOTS 5230 Subm ersible Chalters 5645	Ste elBoo's Subm es ble Cha ners	5230 5645	¥
SU PRLI ESS 210	Supply expense	5210	Y
TAX MASALE TAX 90000	Tax -will be charge dto 90000	2111	N
TO OLS 5260 SEM IN ANT RAIN ING 5171	Tools Training	5260 5171	Ŷ
FG NTRANS PORTATIO N5180	Bas /Train/ TaxiFord on Tevel	5180	N
D OM TRANSFORTATI ON 5170	Bus / Ira h/Taol	5170	N
TRAVEL UN ALLO WA BLE 5172 VESSEL CHARTE R56 20	Unabwable Travai Expanse Ves mi Osarter	5172 5620	¥

http://www.whoi.edu/procurement/ap-travel